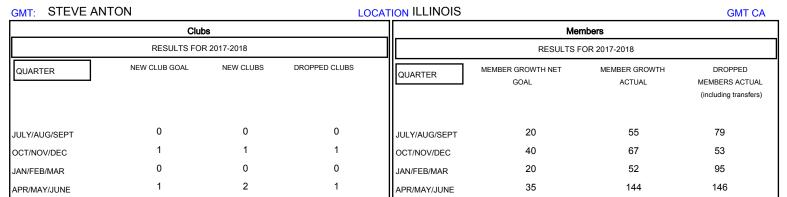


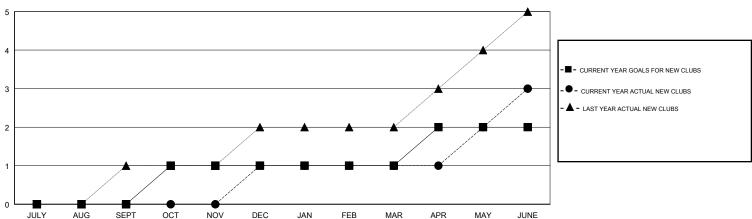
## MONTHLY MEMBERSHIP PROGRESS REPORT

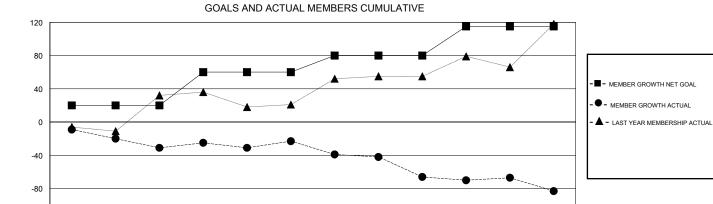
## District 1 A

Results as of: 06/30/2018



## GOALS AND ACTUAL NEW CLUBS CUMULATIVE





DROPPED CLUBS: 2  DROPPED MEMBERS		53 CLUBS OF 79 ADDED 1 OR MORE NEW MEMBERS	GENDER DISTRIBUTION  MALE 1,225 (62.28%)  FEMALE 742 (37.72%)  Women Percentage Fiscal Year Goal: 2%	
DECEASED	25	CLICK HERE FOR CUMULATIVE MEMBERSHIP DATA	TOTAL FAMILY UNIT MEMBERS	0
OTHER TOTAL	19 329 373		FAMILY MEMBERS PAYING HALF DUES	0

FEB

MAR

APR

MAY

JUNE

-120

JULY

AUG

SEPT

OCT

NOV

DEC